
Grade Kit Guide Sample



History Alive! Medieval World and Bridgeway Love Learning With Us

TOI

800.863.1474 • bridgewayacademy.com 334 2nd Street, Catasaugua, PA 18032

© 2018 Bridgeway Homeschool Academy

ALL RIGHTS RESERVED. This book contains material protected under International and Federal Copyright Laws and Treaties. Any unauthorized reprint or use of this material is prohibited. No part of this book may be reproduced or transmitted in any form or by any means, electronic or mechanical, including photocopying, recording, or by any information storage and retrieval system without express written permission from the author/publisher.





COURSE DESCRIPTION

History Alive! The Medieval World and Beyond explores the legacy of civilizations from Europe, Africa, and the Middle East to Asia and the Americas. Students will learn about Europe during medieval times, Islam in medieval times, the culture and kingdoms of West Africa, Imperial China, Japan during medieval times, civilizations of the Americas, Europe's Renaissance and Reformation, and Europe entering the modern age.

GRADING

There are lesson assessments as well as a post-test for each unit. The student may complete the lesson assessments and/or post-tests for grade reporting. Alternative assessments are also available to complete in place of the post-tests.

RESOURCES

The resources can be found throughout the instructor guide to supplement the course and help the student gain a deeper understanding of the content as well as provide variety in learning styles and expressions. Required and recommended extension activities are indicated in the suggested pacing of the instructor guide. Helpful references are also included for the course instructor.

RESOURCE LIST

- History Alive! The Medieval World and Beyond Textbook
- History Alive! The Medieval World and Beyond Interactive Student Notebook
- Elephango Resources
- Suggested Reading
- · Extension Activities
- · Suggested Pacing
- Course Resources (Use the password: bridgeway for copyrighted History Alive! documents.)
- · Alternative Assessments



3 Main Categories on Each Page

TODAY'S ACTIVITIES correlate to the textbook or other required texts and activities for the course. Day 1

TODAY'S ACTIVITIES

Unit 1 Europe During Medieval Times
Read Setting the Stage on pages 2-3 of the textbook.

Complete the Unit 1 Geography Challenge in the Student Interactive Notebo

RECOMMENDED READING AND EXTENSION ACTIVITIES are optional activities that relate to the content and extend the student's learning.

RECOMMENDED READING & EXTENSION ACTIVITIES

Before you begin this unit, fill out the first two columns of a KWL chart by listing things you already KNOW, and things you WANT to know about this topic. Throughout the unit, add details to the last column to show what you have LEARNED. View an online resource for this activity.

Learning Style: Visual

Suggested Reading:

- The Bloody, Rotten Roman Empire: The Disgusting Details About Life in Ancient Rome by James A. Corrick
- Knights: Secrets of Medieval Warriors by Henry Templeman
- · Medieval Towns, Trade, and Travel by Lynne Elliott
- The Magna Carta by Janey Levy
- Who Was Joan of Arc? by Pam Pollack and Meg Belviso
- The Culture of the Byzantine Empire by Vic Kovacs

Learning Style: Visual

INSTRUCTOR SUPPORT provides references to specific resource pages, additional teaching opportunities, or answer keys.

INSTRUCTOR SUPPORT

View an online resource for the Unit 1 Geography Challenge answer key.



Activities

Day 1

TODAY'S ACTIVITIES

Unit 1 Europe During Medieval Times
Read Setting the Stage on pages 2-3 of the textbook.

Complete the Unit 1 Geography Challenge in the Sty

Graphic organizers promote a visual representation of the learning and encourage critical thinking.

RECOMMENDED READING & EXTENSION ACTIVITIES

Before you begin this unit, fill out the first two columns of a KWL chart by listing things you already KNOW, and things you WANT to know about this topic. Throughout the unit, add details to the last column to show what you have LEARNED. View an online resource for this activity.

Learning Style: Visual

Suggested Reading:

- The Bloody, Rotten Roman Empire: The Disgusting Details About Life in Ancient Rome by James A. Corrick
- · Knights: Secrets of Medieval Warriors by Henry Templeman
- · Medieval Towns, Trade, and Travel by Lynne Elliott
- The Magna Carta by Janey Levy
- Who Was Joan of Arc? by Pam Pollack and Meg Belviso
- The Culture of the Byzantine Empire by Vic Kovacs

Learning Style: Visual

Suggested Reading allows the student to dive deeper into a specific topic from the course.

INSTRUCTOR SUPPORT

View an online resource for the Unit 1 Geography Challenge answer key.



Activities 2

Day 2

TODAY'S ACTIVITIES

Lesson 1 The Legacy of the Roman Empire

Read the following sections on pages 5-11 of the textbook.

Introduction

- 1. The End of the Roman Empire in the West
- 2. The Legacy of Roman Art
- 3. The Legacy of Roman Architecture and Engineering

ook activities.

Elephango.com is a digital resource providing additional practice, teaching, and application of the concept covered in this lesson.

RECOMMEN 1D READING & EXTENSION ACTIVITIES

Explore Elephango for an activity to extend your learning.

12601 Roman Aqueducts

Learning Style: Kinesthetic, Visual, Otter

Learning Style references promote activities for different types of learners.

Create a vocabulary chart for some or all of the word, definition, synonym, meaningful sentence, or picture. Choose the categories that best suit your learning style. View an online resource for this activity. You may also consider recording the vocabulary words and definitions using a voice recording app or creating flash cards for each word.

Learning Style: Auditory, Kinesthetic, Visual

INSTRUCTOR SUPPORT

Review the vocabulary for this lesson with your student.

View an online resource for the Interactive Student Notebook answer key for this lesson.



Activities 3

Day 27

TODAY'S /

Alternative Assessments are performancebased assessments that require students to demonstrate that they have mastered specific

Complete t skills and competencies by performing or producing something. They can be used in place

of traditional tests.

nes. View an online resource for this activity.

RECOMMENDED REA

NG & EXTENSION ACTIVITIES

Complete the Unit 1 Alternative Assessment. View an online resource for this activity. Learning Style: Auditory, Kinesthetic, Visual

INSTRUCTOR SUPPORT

View an online resource for the Unit 1 Post-Test answer key.

The Unit 1 Alternative Assessment can be used as a grade in place of the Unit 1 Post-Test. Score the activity using project rubric. View an online resource for this activity.



How to Find the Resources

Complete the Unit 1 Geography Challenge in the Student Interactive Notebook.

RECOMMENDED READING & EXTENSION ACTIVITIES

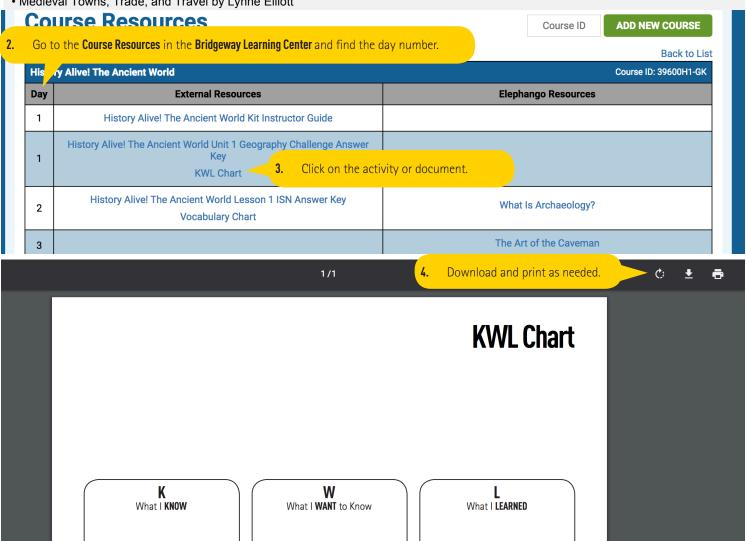
Notice View an online resource for this activity in the guide.

Before you begin this unit, fill out the first two columns of a KWL chart by listing things you already KNOW, and things you WANT to know about this topic. Throughout the unit, add details to the last column to show what you have LEARNED. View an online resource for this activity.

Learning Style: Visual

Suggested Reading:

- The Bloody, Rotten Roman Empire: The Disgusting Details About Life in Ancient Rome by James A. Corrick
- Knights: Secrets of Medieval Warriors by Henry Templeman
- Medieval Towns, Trade, and Travel by Lynne Elliott





How to Find Elephango

Introduction

- 1. The End of the Roman Empire in the West
- 2. The Legacy of Roman Art
- 3. The Legacy of Roman Architecture and Engineering

Complete the related Interactive Student Notebook activities.

Notice Explore Elephango for an activity to extend your learning in the guide.

RECOMMENDED READING

EXTENSION ACTIVITIES

Explore Elephango for an activity to extend your learning.

• 12601 Roman Aqueducts

Learning Style: Kinesthetic, Visual, Otter


Create a vocabulary chart for some or all of the words for this lesson. The vocabulary chart can contain categories such as vocabulary word, definition, synonym, meaningful sentence, or picture. Choose the categories that best suit your learning style. View an online

Course Resources **ADD NEW COURSE** Course ID Go to the Course Resources in the Bridgeway Learning Center and find the day number. **Back to List** y Alive! The Ancient World Course ID: 39600H1-GK **Elephango Resources** Day **External Resources** History Alive! The Ancient World Kit Instructor Guide 1 History Alive! The Ancient World Unit 1 Geography Challenge Answer 1 **KWL Chart** Click on the **Elephango** resource. History Alive! The Ancient World Lesson 1 ISN Answer Key 2 **Vocabulary Chart** The Art of the Caveman Complete the **Elephango** lesson.



This resource is provided in partnership with Elephango.

Subscribe now to access thousands of other exciting resources and get the full ELEPHANGO experience. And as our gift to you, Bridgeway will cover \$100 of your annual membership. Click here to register.



The Art of the Caveman

Contributor: Brian Anthony. Lesson ID: 11826

Are you allowed to scribble or write on your walls at home? What if that were your only canvas? Take a look at how people who lived in caves decorated their walls with a version of ancient graffiti!

SUBJECT CATEGORIES History, Visual Arts Fine Arts LEARNING STYLE PERSONALITY STYLE Visual Otter, Golden Retriever GRADE LEVEL LESSON TYPE Middle School (6-8) Dig Deeper

